



COOL BREWS

Pepper Spray: 2 Dmg, Force a Save,

(Notice)

Acid: 4 Dmg

Knockout Gas: Force a Save (Grit),

2 Turns

Spider Web: -1 Grit, Small Area, 5

Turns, Sticky

Dark Smoke: -1 Notice, Force a

Save (Notice), 5 Turns,

Grenade: 4 Dmg, Medium Area



EXAMPLE VEHICLES

Climbing Arms: Climbing, Strong,

No Armor

Zeppelin: Flying, Fast, Tough,

Delicate

Bulletproof Ride: Very Tough, Fast,

Strong, Uncomfortable.

GADGETS

Binocs / Listening Device: +2

Notice, Medium Range, Distracting

Disguise Kit: +2 Sneak, Discreet, 6

Charges

Downtime Activities (Choose 2)

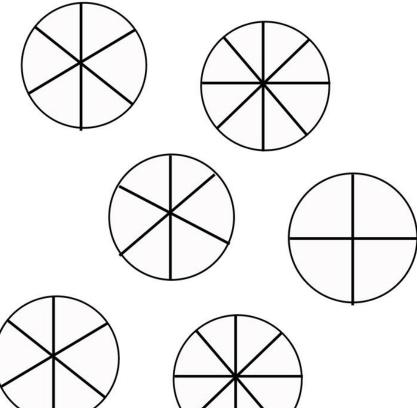
- Kickback (Recover Stress)
- Heal (Rep Roll Success, Cumulative +'s)
- Repair Stuff
- Coordinate Followers
- Train (Rep Success Up to Rep 3)
- Craft a Project / Arcane

AND

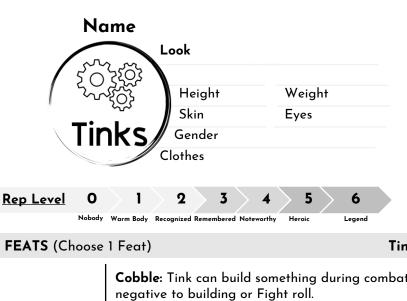
• Roll to increase Rep when you fill your Experience Track. (Rep Roll -6 +Adventure mods)

9 or Less

10+









Cobble: Tink can build something during combat without a

Wreck: +1 to attack with the intent to disable something. Not for Targeting Attacks.

Disquise: +2 to hide, obscure, or make plain tech, gadgets or people

Swift Kick: On a Make fail, spend 1 stress and the build will work, but requires a Make Roll every turn.

Stunts: +2 to Pilot roll to do something awesome with a vehicle. Kick up dust, "catch" someone, jump a car, roll a plane.

Appraise: +2 Notice to gain information about a build or it's builder. Weak points, way of escape, orientation.

Focus: Take no effect from Trauma level 'Discouraged'

Haggle: On Cajole Success, someone does a favor for you. On a fail, you do a favor for them. Recovers in downtime.

Roll 2d6 2-6 | fail 7-9 | limited success 10+ | success **STATS** Add +2 to your Moves. (max 4): Notice Cajole Sneak **Fight Pilot** Agile Grit Make Arcane +0...build or brew ...be strong ...combat ...be nimble ...deceive ...cast spells ...drive or ride ...perceive ...convince

STRESS When you Fill your stress pool, take 1 Trauma then clear stress

Cast Spell: 3 Stress

Experience Fill your experience track, add 1 Stat or 1 Feat



TRAUMA Circle one when taking Trauma. -1 to the relevant stats.







Dazed



Limpina





SAMPLE TINK GADGETS

Flamethrower: 2 Damage, Short

Range, Not Safe

Battle Armor: 2 Armor

Mecha Arm: 2 Dmg, 1 Armor, Short

Range, +1 Make, Loud.

Targeting Drone: +1 Notice, +1

Fight, Medium Range

Battle Gloves, +2 Dmg, 2 Armor,

Slug Thrower, 4 Dmg, medium

range 6 shots

Wall Grenade, 8 Def wall, lasts 1

minute

Smoke Grenade, -2 notice, small

area, 3 turns



SAMPLE TINK VEHICLES

Jet Pack: Flying, No armor

4 Legged Crawler: Climbing, Fast

Zeppelin: Flying, Fast, Strong

8 Legged Crawler: Climbing, Fast,

Guns

Combat Car: Fast, Tough, Trick

"Come and get us"

Downtime Activities (Choose 2)

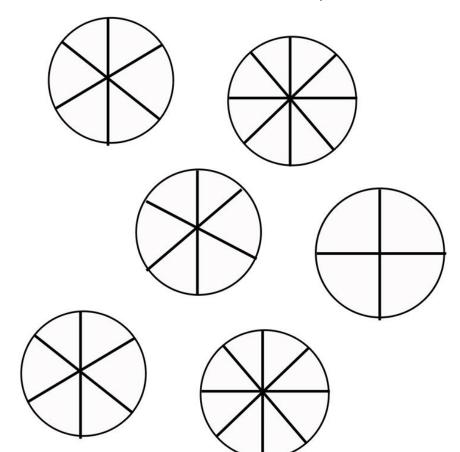
- Kickback (Recover Stress)
- Heal (Rep Roll Success, Cumulative +'s)
- Repair Stuff
- Coordinate Followers
- Train (Rep Success Up to Rep 3)
- Craft a Project / Arcane

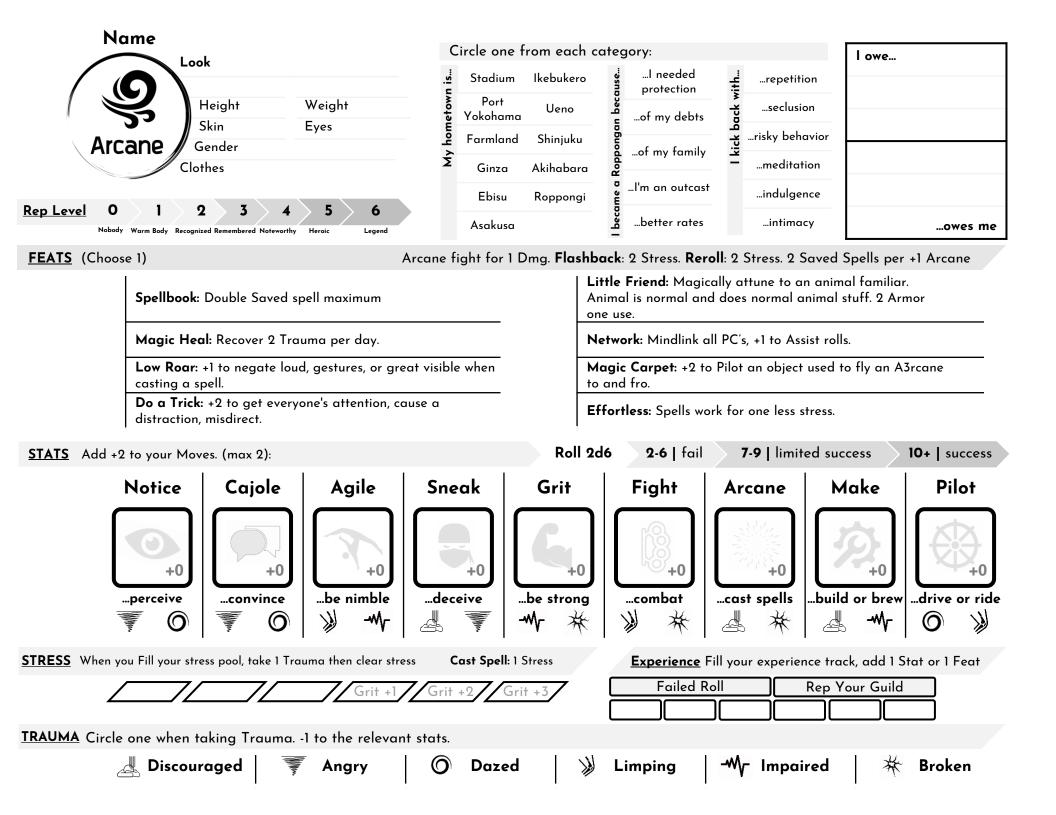
AND

• Roll to increase Rep when you fill your Experience Track. (Rep Roll -6 +Adventure mods)

9 or Less

10+





EXAMPLE ENCHANTED ITEMS

Fire Ring: 2 Dmg, Small Area

Lightning Cloak: 2 Dmg, Short Range

Fire Field Ring: 2 Armor, 2 Dmg,

Small Area, 2 Turns

Force Bracer: Average Strength, Short

Range

Rainbow Shield: 2Def, -2 Notice,

Lasts 2 Turns

Hat of Obscurement : -1 Notice, -1

Grit, Small Area, 2 Turns

Dragon Cloak: Flight, lasts 5 Turns

Snake Charm Lipstick: +2 Cajole

Hound Sauce: +2 Notice (Sight)

Rabbit Ears: +2 Notice (hearing)

Sleeping Fan: -1 Grit, Save v Grit, 5

turns.

Hypnotic Pendant: -1 Arcane, Save v

Arcane, 5 Turns

Telescopic Glasses: +2 Notice,

Medium Range

Downtime Activities (Choose 2)

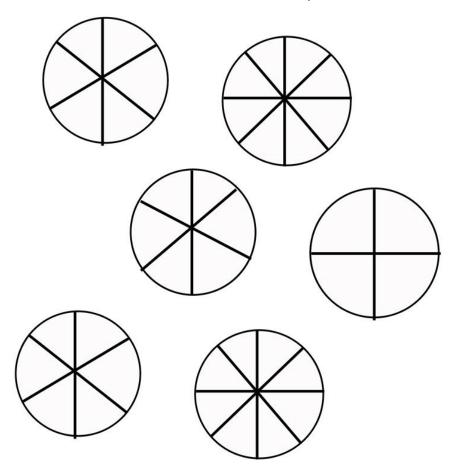
- Kickback (Recover Stress)
- Heal (Rep Roll Success, Cumulative +'s)
- Repair Stuff
- Coordinate Followers
- Train (Rep Success Up to Rep 3)
- Craft a Project / Arcane

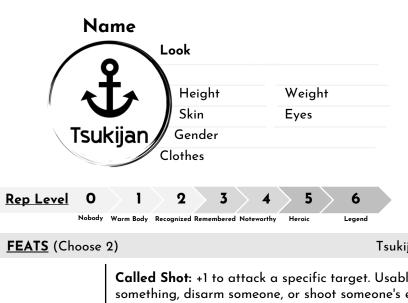
AND

 Roll to increase Rep when you fill your Experience Track. (Rep Roll -6 +Adventure mods)

9 or Less

10+







Tsukijans fight for 1 Dmg. Flashback: 2 Stress. Reroll: 2 Stress. 2 Saved Spells per +1 Arcane

Called Shot: +1 to attack a specific target. Usable to break something, disarm someone, or shoot someone's eye out.

Combat Pilot: +2 to Fight with or repair a vehicle

Dexterity: Swing, Run, Swim, Jump at twice the normal rate with no penalties.

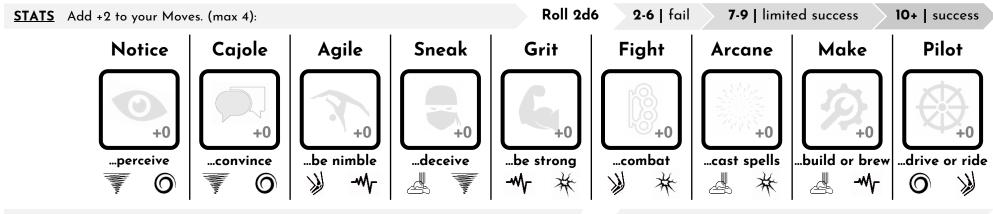
Unflappable: Take no effect from Trauma Level 'Angry.'

Tall Tale: Entrance a crowd with a tale of adventure once per day with a successful Cajole roll, PC and Major NPC's save Notice -2.

Look Good Doing It: +2 to do something ridiculous when something simple would suffice.

Feather Fall: Tsukijan can use a scarf or article of clothing to fall from great heights without being injured.

Arcane Hack: Cast Spells for one less Stress.



STRESS When you Fill your stress pool, take 1 Trauma then clear stress

Cast Spell: 2 Stress

Experience Fill your experience track, add 1 Stat or 1 Feat



TRAUMA Circle one when taking Trauma. -1 to the relevant stats.



Discouraged





Dazed



Limping







SAMPLE VEHICLES

Jet Boots: Flying No Armor

Basic Mecha: Tough, Strong

Nice Car: Fast, Pretty

Bosozuku: Very Fast, Very Pretty,

Uncomfortable

Zepplin: Flying, Fast, Storage,

Weak spot

Battle Mobile: Fast, tough, Guns,

Not Safe

Hot Rod: Very Fast, Pretty, Tough,

Trick: "Rescue"



SAMPLE ENCHANTED ITEMS

Force Bracer: Average Strength,

Short Range

Rainbow Shield: 2Def, -2 Notice,

Lasts 2 Turns

Hat of Obscurement : -1 Notice, -

1 Grit, Small Area, 2 Turns

Dragon Cloak: Flight, lasts 5 Turns

Snake Charm Lipstick: +2 Cajole

Downtime Activities (Choose 2)

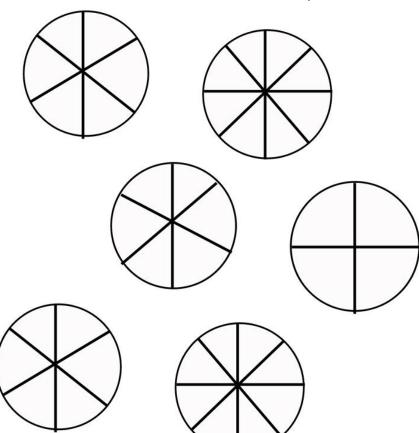
- Kickback (Recover Stress)
- Heal (Rep Roll Success, Cumulative +'s)
- Repair Stuff
- Coordinate Followers
- Train (Rep Success Up to Rep 3)
- Craft a Project / Arcane

AND

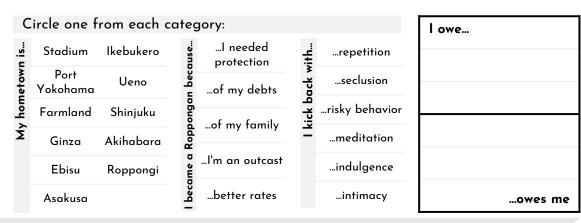
 Roll to increase Rep when you fill your Experience Track. (Rep Roll -6 +Adventure mods)

9 or Less

10+







Warriors fight for 2 Dmg. Flashback: 2 Stress. Reroll: 2 Stress. 2 Saved Spells per +1 Arcane

2-6 | fail

Arrest: On Grit Success, entangle an opponent. Opponent needs to make a Grit-2 to escape.

Subdue a Crowd: Attack and defend against multiple attackers with no penalty. On Fight Success, do damage to 2 targets.

Bind Wounds: On Make Success, recover one Trauma per day per target. Cost 1 Stress.

Arcane Weapon: Summon an Arcane weapon +1 to hit and +2 damage hand to hand or at short range.

Find Weakness: On a Notice Roll Success, notice flaws in an opponent's style and armor. 2x damage for the duration of the fight.

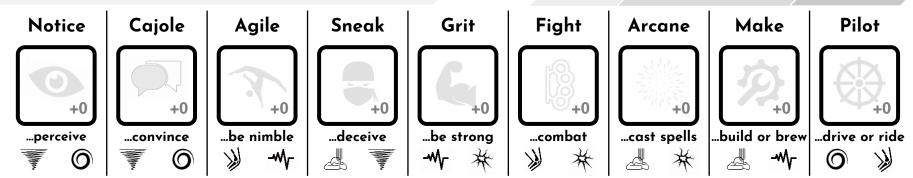
Combat Spells: Cast Combat spells for 1 stress.

Tactics: On Cajole Success, companions gain +1 to a skill roll. Downtime recovery.

Blind Fighter: No Minus to fighting blind or in the dark. +2 Notice when attacked from behind.

7-9 | limited success

STATS Add +2 to your Moves. (max 4):

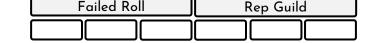


Roll 2d6

STRESS When you Fill your stress pool, take 1 Trauma then clear stress

Cast Spell: 2 Stress

Experience Fill your experience track, add 1 Stat or 1 Feat



TRAUMA Circle one when taking Trauma. -1 to the relevant stats.



Discouraged



Angr



Dazed



Limping





10+ | success



Good Sword: 2 Damage, +1 Fight

Power Helm: 1 Armor, +1 Notice

Mecha Arm (Defender): 2 Armor,

Very Strong, not safe

Mecha Arm (Attacker): Very Strong,

2 Dmg, Short Range, Loud

Awesome Sword: 4 Dmg, 1 Armor,

+1 Fight, Unweildly

Rifle w Laser Scope: 4 Dmg, Medium

Range, Distracting

Battle Gloves: +2 Dmg, 2 Armor,

mechanical

COMBAT SPELLS

Chi Shield – 5 Armor 1 turn (-2 Arc

choose one: 10 def, 2 Turns, Half

Dome) (-4 Arc choose one: 15 def, 5

Turns, Full Dome)

Chi Punch – 2 Dmg, Small Area. (-2

Arc choose one: 4 Dmg, Med Area,

short range) (-4 Arc choose one: 6

Dmg, Large area, Med Range.)

Downtime Activities (Choose 2)

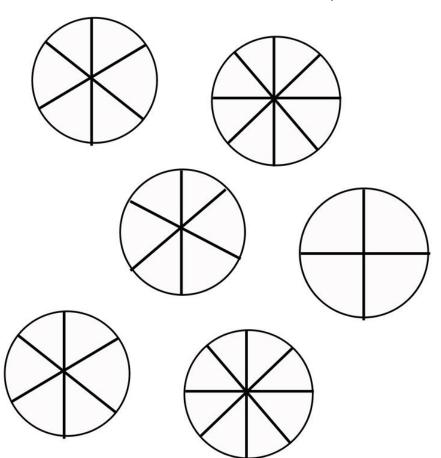
- Kickback (Recover Stress)
- Heal (Rep Roll Success, Cumulative +'s)
- Repair Stuff
- Coordinate Followers
- Train (Rep Success Up to Rep 3)
- Craft a Project / Arcane

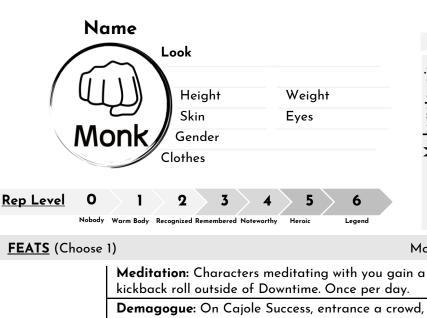
AND

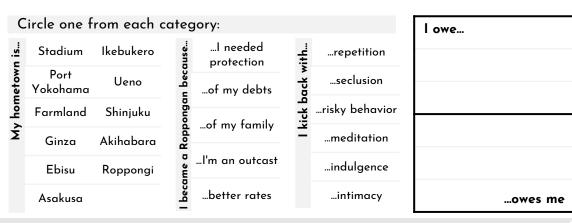
• Roll to increase Rep when you fill your Experience Track. (Rep Roll -6 +Adventure mods)

9 or Less

10+







Monks fight for 2 Dmg. Flashback: 2 Stress. Reroll: 2 Stress. 2 Saved Spells per +1 Arcane

Demagoque: On Cajole Success, entrance a crowd, compel them to do a small favor. Lasts 1 hour.

Bless/Curse: For 1 Stress, +1 or -1 to one Stat roll for six hours. Affects others. Once per day. Not cumulative.

Healing: On Arcane Success, Remove 1 Level of Harm. 1 Healing per day. Take 5 minutes.

Arcane Fist: Imbue your hands, melee weapons, or tools with arcane energy. +1 Fight +1 Dmg

Tough as Nails: Minus 1 dmg from harm.

Not to be Trifled With: +1 Stress. +1 to Fight multiple opponents.

Defender: +2 to Defend another character, +2 Armor when Defending.

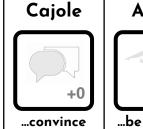
7-9 | limited success

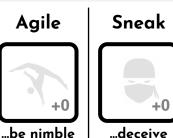
STATS Add +1 to your Moves. (max 4):

Notice

...perceive

+0





╼₩╌



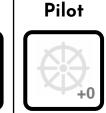
Roll 2d6



2-6 | fail







10+ | success

...drive or ride

STRESS: When you Fill your stress pool, take 1 Trauma then clear stress

Cast Spell: 1 Stress

Experience Fill your experience track, add 1 Stat or 1 Feat



Circle one when taking Trauma. -1 to the relevant stats. **TRAUMA**



Discouraged



Angry



Dazed



Limping





City Connections



Monks don't like stuff. Add 2 more hometowns. Like your hometown, if you're there you get +1 to Rep Rolls, A Crash Pad, and a contact NPC.

A Crash Pad is a place you can hide, rest or keep things safe. +2 to Sneak or Rep rolls with your Crash Pad. (This Includes the +1 for Hometown.)

Contacts are people who know you and may or may not be helpful.

Contacts can spy, help, distract or otherwise do 1 action for a PC. You can use a contact once and they recharge during downtime. Rep Roll +2 with Contacts to determine success.

(This Includes the +1 for Hometown.)

Downtime Activities (Choose 2)

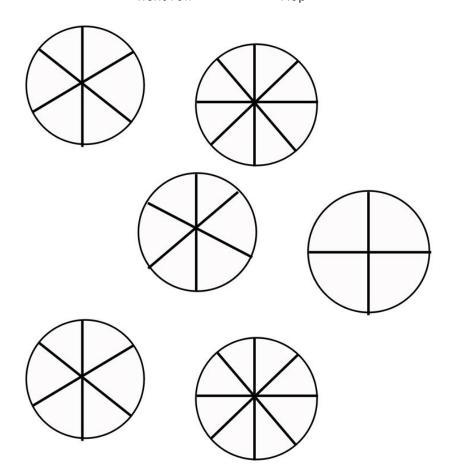
- Kickback (Recover Stress)
- Heal (Rep Roll Success, Cumulative +'s)
- Repair Stuff
- Coordinate Followers
- Train (Rep Success Up to Rep 3)
- Craft a Project / Arcane


AND

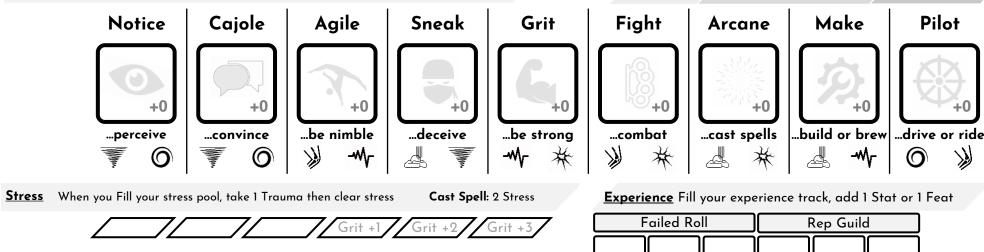
• Roll to increase Rep when you fill your Experience Track. (Rep Roll -6 +Adventure mods)

9 or Less

10+







TRAUMA Circle one when taking Trauma. -1 to the relevant stats.









Dazed



Limping





Sample Field Chemist Brews

Hard Cured Crab Armor: 2 Armor,

Smelly

Spider Web: -2 Grit, Normal Strength,

Small Area

Grenade: 4 Dmg, Medium Area X

Charges

Sample Cook Brews

Spider Roll: -2 Grit, 5 turns "Diarrhea"

Comfort Food: Heal 1 Trauma, 5 minute

delay

Sample Bartender Brews

Sleeping Pill: -2 Grit, 5 Turns "Sleeping

Sauce"

Loosen Lips: -2 Cajole, 5 Turns "Truth

Serum"

Caffeinate: +1 Arcane +1 Notice, 5

Turns

Sample Physician Brews

Combat Pills: +1 Fight +1 Grit

Cure: +2 Grit, Normal Strength, Force a

Save

Downtime Activities (Choose 2)

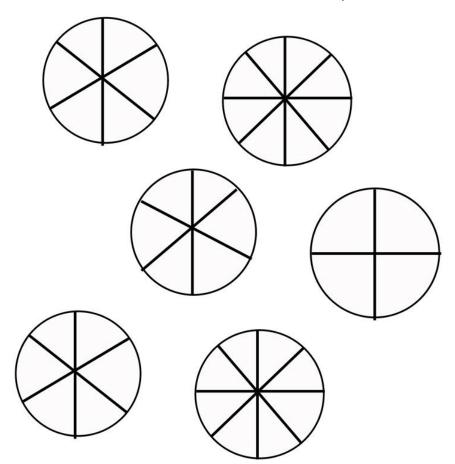
- Kickback (Recover Stress)
- Heal (Rep Roll Success, Cumulative +'s)
- Repair Stuff
- Coordinate Followers
- Train (Rep Success Up to Rep 3)
- Craft a Project / Arcane

AND

 Roll to increase Rep when you fill your Experience Track. (Rep Roll -6 +Adventure mods)

9 or Less

10+



Shibuya Layout & Transportation

Shibuya is a vast city state full of smaller city areas. Each area has a specialty, a culture or theme that drives its vibe and culture. So if you go to Akihabara, everyone is building things; bots, flying pods, explosives, munitions etc.

To get around Shibuya, you can walk, ride a horse, bicycle or elephant, but most people just hop on a zeppelin. Zeppelins will take you just about everywhere. They are always on time but there are local and express Zeps, so it could take from 30 minutes to a couple hours to get anywhere. Any adventurer worth his or her salt, has a pod, a bot or some sort of vehicle to get them around town.



Parts of Shibuya

Roppongi

Roppongi is the party spot. It's no secret that most of the drinking establishments, romance bars, restaurants, musical venues and fighting pits are run by the Roppongans. It's also no secret this district is specifically designed to separate you from your money. Legally or illegally.

Akihabara

Akihabara is a wild and exciting place to visit. Tinkerers are building flying, climbing and driving contraptions. And periodically, things explode. Sometimes on purpose. It's best to be on your toes in Akihabara.

Ueno

Ueno is a lovely area with lakes, cherry blossom trees and shrines where people can pray for their ancestors. Designed to be a nature preserve inside the wall, now it's under control of the Monks. Some say, 'over run.'

Ikebukuro

Ikebukuro is home to the Samurai Training ground. It's also where you go to get all things Samurai; armor, katanas, training equipment, equipment repair and Samurai work. Looking for a place to train, learn to fight and smell smelly fitness? Ikebukuro is the place.

Asakusa

Asakusa is where the Mages Guild is. It is off the beaten path from the rest of Shibuya and everyone likes it that way. No one likes a Mage who's just getting started. They're dangerous.

Port Yokohama

Port Yokohama is the Southeastern corner of Shibuya. It is the docks for fishing boats and ships that trade with outposts, towns and Osaka.

Ebisu

If food is your thing, Ebisu is the most wonderful part of the city to visit. The area around the Brewers Guild is overflowing with great food, great drink and great mind-altering substances.

Shinjuku

Shinjuku is both known as 'the legal' center of Shibuya and headquarters for the Constables, the police force of Shibuya. It's where the prison is.

The Farmlands

The Farmlands to the West are not the most exciting part of Shibuya. But if you're looking for domesticated animals, you're in the right place. Horses, oxen, elephants, cows, goats, alpaca and other work beast can be found in the Farmlands. There are also fields of grain, vegetables, fruit trees and Mt Odake.

Ginza

Don't have money? Don't go to Ginza. The finest clothes, the most beautiful jewelry, the most luxurious goods and the tightest security. Browsing and window shopping are not allowed. It costs to just shop in Ginza

The Stadium

Edogawa Stadium is where Shibuya gets together to see feats of strength, speed, agility and magic. There are weekly Samurai battles, obstacle course races, feats of magical power and magnificence and battle bot fights.



PC Moves

NOTICE

A Notice Roll is to perceive. Make a Notice Roll to see through deception, discern something not obvious, or pick up on a pattern. A notice roll might be made for the five senses or remembering.

CAJOLE

A Cajole Roll is to convince. Make a Cajole Roll to talk your way into or out of something, barter, seduce, threaten or communicate in an unusual way. A Cajole roll might also be for a gesture, or something flirtatious.

AGILE

An Agile Roll is to be nimble. Make an Agile roll to climb a building, walk a tightrope, land without injury, dance, throw, catch, or anything dexterous. An Agile Roll might also be made for being graceful and looking good while you do it.

SNEAK

A Sneak Roll is to deceive. Make a Sneak Roll to hide, move without detection, disguise, lie, misdirect, trick, cheat, or confused. A Sneak Roll might also be made to cover up a smell or sound.

GRIT

A Grit Roll is be strong. Make a Grit Roll to hold something or someone, escape being held, endure a poison, do a feat of strength, endure, resist, or otherwise be strong. A Grit Roll might also be made to have a poker face.

FIGHT

A Fight Roll is to do battle. Make a Fight Roll to kick, punch, use a weapon, shoot, tackle, wrestle or otherwise fight. Use a Fight Roll for weapon skill if an Agile Roll isn't more appropriate.

ARCANE

An Arcane Role is to use or activate magic. Make an Arcane Roll to cast a spell, activate a magical item, read or discern from magic or otherwise do something magical. Use an Arcane Roll as a defend roll if it's better than a Fight Defend Roll.

MAKE

A Make Roll is to build or brew. Make a Make Roll to fix, break, cook, mix, dose or pick a lock. Use a Make Roll to figure out how to use a new device or solution.

PILOT

A Pilot Roll is to drive, maneuver or ride. Make a Pilot Roll to escape, run over, overtake, keep up with, dogfight or 'do crazy stuff'. Use a Pilot Roll to turn figure out other features of a vehicle or stead anima

ASSIST

An Assist Roll is to help another character succeed at a roll. An Assist Roll will be rolled on a Stat that makes sense, or Rep Roll, depending on how Character A attempts to help Character B.

On a Fail, Character A doesn't help, but will suffer the consequences with Character B. On a Complicated Success, Character A helps with a +1 to Character B's Roll, but A will share any consequences. On a Success, Character A helps with a +2 to Character B's roll, and if it goes South, Character A is not implicated.

REP

A Rep Roll is how to get favors. Shibuya runs on money, but favors are worth more. The more successful, and useful you are, the more stuff you can get, assistance people will give in Shibuya.

Flashback

Make a Flashback Roll when you realize you should have done or brought something handy, you never mentioned bringing. A GM can veto a flashback if it's too egregious. To make a Flashback Roll, pay one Stress and make a Rep Roll.

On a Fail, you pay the stress and wish you did but actually, you didn't. On a Complicated Success, You did the thing and you pay the stress. On a Success, You did and you don't pay the stress.

